

## GUAM DEPARTMENT OF EDUCATION

SCHOOL PERFORMANCE REPORT CARD SY 2018-2019

#### TITLE 17 GCA

Guam Code Annotated Title 17 § 3106, mandates the Guam Department of Education to complete annual data collection and publication of the School Performance Report Card.

Superintendent of Education Jon J.P. Fernandez



# MARCIAL A. SABLAN ELEMENTARY SCHOOL

**WASC Accredited** 

**Initial Accreditation** 

## **School Principal - Geraldine J. Pablo**

PTO OFFICERS President: Doreen Rivera Vice President: Trudy Escalona Secretary: Carolyn Castaneda Treasurer: Carolyn Castaneda Teacher Rep.: Joann Susuico

## **COMMUNITY PARTNERS**

Parent Teacher Organization (PTO) Agat Mayor Kevin Susuico, Vice-Mayor Christopher Fejeran & staff of the Agat Mayor's office Gayle Arevalo: GET Fit Crew and MASE Dance Crew Richard Taitague and the Guam Running Club Anthony Mendiola of Agat Tire and Lube

#### School Demographics ENROLLMENT DISTRIBUTION

ENROLLIVIENT DISTRIBUTION							
GRADE LEVEL	SY 16-17	SY 17-18	SY 18-19				
Pre-K, Head Start, Kinder	106	95	98				
Grade 1	61	75	61				
Grade 2	71	56	78				
Grade 3	67	68	64				
Grade 4	77	67	70				
Grade 5	73	76	<mark>6</mark> 9				
TOTAL	455	437	440				

## ETHNIC DISTRIBUTION

ETHNICITY	SY 16-17	SY 17-18	SY 18-19
Chamorro	295	270	277
Filipino	39	36	38
Chuukese	82	87	99
Other FAS	13	13	13
Other Asian	0	0	0
Other Mixed	10	11	13
Total	439	417	440

## STUDENT INDICATORS

Indicator/ Rate	SY 16-17	SY 17-18	SY 18-19
Attendance	93.3%	91.9%	92.5%
% ELL	45.0%	43.2%	44.8%
% SpEd	6.2%	7.2%	5.0%
Unduplicated # Discipline	2	1	2
Unduplicated Discip. Rate	0.5%	0.2%	0.0%
Duplicated # Discipline	3	1	0
Duplicated Discip. Rate	0.7%	0.2%	0.0%

#### School Personnel & Finance PERSONNEL DISTRIBUTION

PERSONNEL DISTRIBUTION							
Employee Category	SY 16-17	SY 17-18	SY 18-19				
Sch. Admin.	1	1	1				
Teachers	38	36	38				
Health Counselors	1	1	1				
Library Staff	1	1	1				
Guidance Counselors	1	1	1				
Instr. Aides	7	11	9				
Admin. Support	4	2	4				
Cust/Cafet./ Maintenance	1	1	0				
TOTAL	54	54	55				

## EXPENDITURES

Expenditure	SY 16-17	SY 17-18	SY 18-19	
Salaries	\$436,716	\$2,104,226	\$2,083,022	
Benefits	\$161,840	\$722,784	\$711,303	
Conractual	\$252,146	\$224,208	\$175,941	
Supplies	\$7,801	\$10,555	\$11,627	
Text & Lib - ary books	\$844	\$0	\$0	
Equipment	\$22,558	\$14,047	\$356	
Utilities	\$65,838	\$220,872	\$274,408	
Other	<b>\$1</b> 5	\$0	\$0	
TOTAL	\$947,757 \$3,296,692		\$3,256,656	

## Accomplishments

- 3<sup>rd</sup> Annual Senior Walkthrough: Seniors from Southern High School conducted a walkthrough on May 14, 2019. The purpose is to remind graduating seniors of where their educational foundation began as they complete their 13<sup>th</sup> year of formal education. For our students, it was an opportunity to visualize that their educational goal is to graduate ready for the world.
- GET FIT: Parent Teacher Organization, Guam Running Club, Agat Mayor's Office, etc. worked to promote the program by supporting our Family 2k/5K Run/Walk.
- GDOE Pilot Pre-K Program: As part of the program success, the GDOE Pilot Pre-K Program was featured in the National Institute for Early Childhood Education Research where Guam met 7 out of 10 national quality Standards.

• GDOE Pilot Pre-K Program: As part of the program success, the GDOE Pilot Pre-K Program was featured in the National Institute for Early Childhood Education Research where Guam met 7 out of 10 national quality Standards.

#### **Exemplary Programs**

- GET FIT: Stars "GET FIT" Workout Program began in October 2015 and continued through SY2018-2019 for the purpose of educating and promoting a healthier lifestyle for our students by having them participate in a variety of exercises such as running/walking, aerobic exercises, dancing, circuit training (which most SPARK lessons are integrated), jump rope, etc. To improve the quality of our students' participation in the exercise, the GET FIT team worked with PTO and other community partners to obtain a stage for the cafeteria so the GET FIT crew may be seen to model the exercise.
- **PBIS:** This is a school wide effort to teach students behavior expectations in school to decrease discipline referrals. Students practice and implement these expectations through various strategies and are rewarded through our Caught Being a Super Star incentive program. Students with behavior challenges have developed a Behavior Intervention Plan. The school improved the use of the TIPS as another element to improve data analysis of discipline in the school

## Special Awards

- Annual Math Olympiad: Marcial A. Sablan's focus on improving mathematics skills paid off when they participated in the annual Math Olympiad competition and placed in a tie for 6<sup>th</sup> place, the highest the school has ever placed in recent years. Chase Bautista placed 3<sup>rd</sup> Place Islandwide in the 4<sup>th</sup> Grade division for individual awards.
- GCC Annual Math Kangaroo: Katrina Banes (5<sup>th</sup> grade) 1<sup>st</sup> place for level 4 at the local level and 9<sup>th</sup> Nationwide; Chase Bautista (4<sup>th</sup> grade) 1<sup>st</sup> place in level 3 at the local level; and Roscoe Zamora (3<sup>rd</sup> Grade) 2<sup>nd</sup> place in level 2 at the local level.
- 2019 Trench Kids: On March 24, 2019, students participated in the 2019 Trench Kids event which is a mini obstacle course race held at the Governor Joseph Flores Memorial/Ypao Beach Park as part of our Get Fit Program. Our students who participated in the 6-8 years division was able to win 1<sup>st</sup> Place

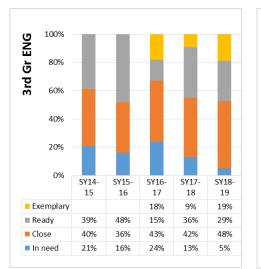
#### **ACT Aspire Performance Levels**

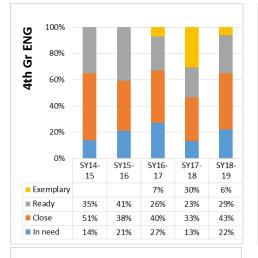
In Need of Support Close

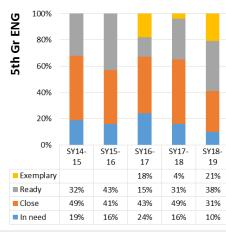
Ready

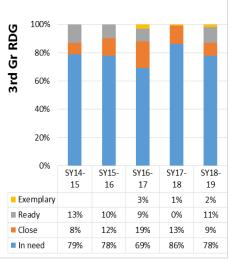
Students scored substantially below the ACT Readiness Benchmark Students scored below but near the ACT Readiness Benchmark Students met the ACT Readiness Benchmark and are on target for 50% or higher likelihood of college course success by Grade 11 Students performed above ACT Readiness Benchmark

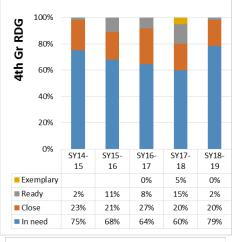
Exemplary

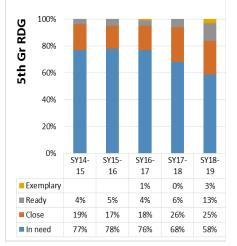


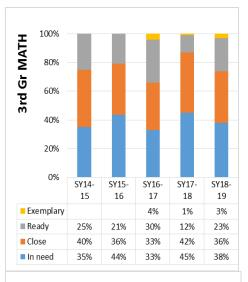


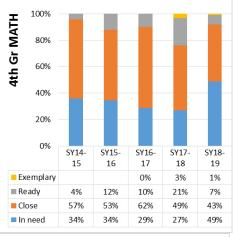


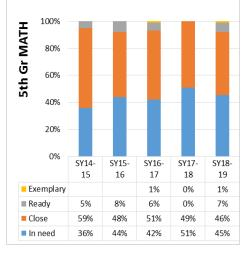












#### Year End School 'YES' Survey

The YES survey is the largest and most comprehensive survey conducted by GDOE with the purpose of strengthening and improving school experience and climate. Through this survey, parents, students, teachers, administrators, and staff have the opportunity to express upon various aspects of school. The Likert-type items are based on Balanced Leadership<sup>R</sup> concepts, which focus on school improvement areas such as establishing rigorous and concrete goals to ensure student learning, recognizing accomplishments, establishing systems that minimize class interruptions, open communication, unified purpose and shared vision, purposeful community, and managing change. In May 2019, the total number of respondents that completed the survey was 16,076, which include parents, school administrators, teachers, staff, and students in grades 4-12. The top ten areas of improvement & areas of strengths for this school are reported below.

#### TOP FIVE AREAS OF STRENGTHS

#### TOP FIVE NEEDS IMPROVEMENT

	-	<b>0</b> /							
Item No.	% Agree	% Strongly Agree	Total	Neutral	Item No.	% Disagree	% Strongly Disagree	Total	Neutral
1. In this school, teachers know how to teach, how to test, and how to grade students fairly and correctly. (n=176)	31.0%	64.9%	95.9%	1.7%	7. Teachers have the materials they need to do their job. They do not need to buy materials. (n= 169)	17.2%	11.8%	29.0%	13.6%
14. I have a good understanding of this school's vision and mission. (n=176)	37.1%	54.9%	92.0%	4.6%	26. The school facility is clean and in good condition. (n= 172)	14.0%	8.7%	22.7%	25.6%
15.I believe that teachers and school staff can make a difference in students' learning.(n=176)	34.9%	56.0%	90.9%	5.7%	8. I believe that everybody in this school follows the Standard Operating Procedures or SOPs, school routines and rules, and	12.1%	7.5%	19.6%	39.3%
2. The school leadership and the teachers know how to find out what students need to succeed in school.(n=176)	42.5%	48.3%	90.8%	5.2%	also classroom rules (n=1028) 8. I believe that everybody in this school follows the Standard Operating Procedures	0.404	0.50/	40.000	07.404
3. Students, staff, or teachers that do their best in this school and succeed receive a	24.0%	50.40/	00.00/	5.00/	or SOPs, school routines and rules, and also classroom rules (n=170)	9.4%	3.5%	12.9%	27.1%
reward or appreciation in a public program such as school program.(n=176)	31.6%	59.1%	90.6%	5.8%	24. The students in this school respect their teachers. (n= 171)	7.6%	2.3%	9.9%	28.1%

## CONTACT INFORMATION

Call: (671) 565-2238/565-2946/300-5903 Visit: 144 San Vicente Avenue, Agat, Guam 96928 Email: <u>gjpablo@gdoe.net</u>